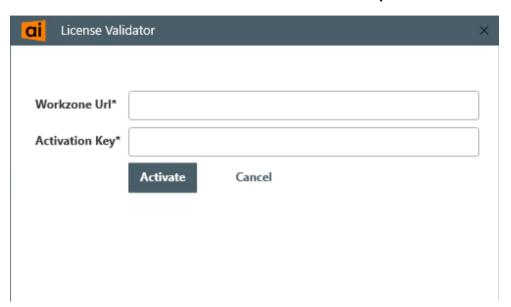


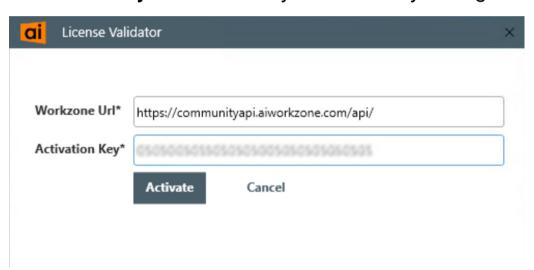
Studio Login

1. Run the Aiwozo Studio from the desktop icon.



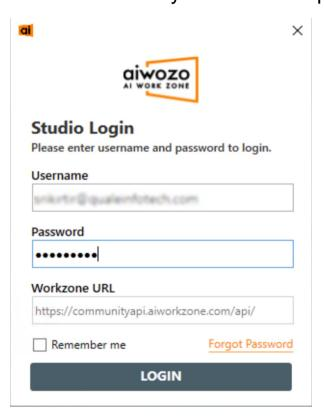
2. Enter below details and click on activate your license.

Workzone URL: https://communityapi.aiworkzone.com/api/
Activation Key: Activation key received on your registered email



3. After successful activation you will get the Studio login page.

Username: Enter your Workzone username **Password:** Enter your Workzone password





4. After a successful login, we create create a new project or open an existing one.

